2008 National City/KHSAA Boys' Sweet 16 - Game Box Score South Laurel Cardinals vs. Hazard Bulldogs

Date: 03/20/2008 Time: 12 Noon Site: Rupp Arena-Lexington, KY Attendance: N

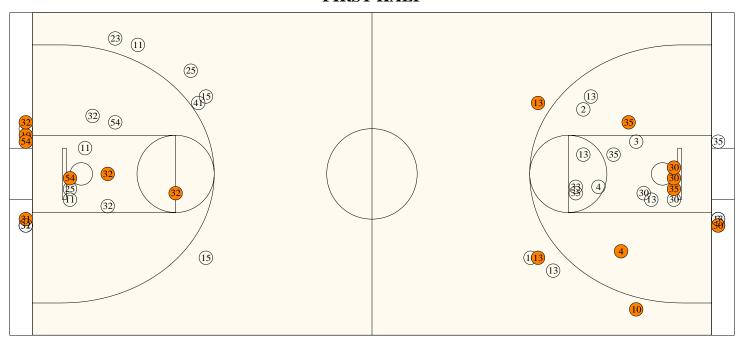
					Visite	ors: Hazard	Bull	ldogs						
Name	P	\mathbf{FG}	3 Pt	FT	PTS	ORB	DRE	TR	PF	AST	TO	BS	ST	MIN
Jonathan Combs	1	0/0	O/O	0/0	0	0	0	0	0	0	0	0	0	DNP
Josh Combs		0/1	O/O	0/0	0	0	0	0	0	O	0	0	0	2:40
* Josh Kidd		1/3	0/0	0/0	2	0	3	3	0	0	2	O	0	15:59
Michael Campbe	ell	2/4	0/0	0/5	4	1	2	3	2	1	2	0	1	23:47
* Cory Martin		3/5	1/2	0/0	7	1	4	5	1	3	2	0	0	25:09
* Josh Whitaker		5/10	2/3	5/6	17	0	1	1	3	1	6	0	1	32:00
Dylan Baker		0/0	0/0	0/0	0	0	0	0	0	О	0	0	0	DNP
Clint Clemons		0/0	0/0	0/0	0	O	0	0	0	0	0	0	0	DNP
Jamie Noble		0/0	0/0	0/0	0	0	0	0	0	0	0	0	0	DNP
* Robert Warrer	1	4/8	0/0	1/2	9	5	6	11	2	1	4	3	0	27:33
Randy Lewis		0/1	0/0	1/2	1	0	0	0	1	0	0	0	1	3:51
* Justin Jones		5/8	0/0	0/0	10	3	4	7	4	1	3	0	0	24:36
Allan Fugate		0/0	0/0	0/0	0	1	0	1	1	0	1	0	0	4:25
John Collett		0/0	0/0	0/0	0	0	0	0	0	0	0	0	0	DNP
Todd Whtison		0/0	0/0	0/0	0	0	0	0	0	0	0	0	0	DNP
Team						О	1	1						
Totals		20/40	3/5	7/15	50	11	21	32	14	7	20	3	3	160
	Total FG 3 PT FG Free Throws	1st	Half Half Half	10/26 3/5 1/2	38.5% 60.0% 50.0%	2nd Half 2nd Half 2nd Half	f	10/14 0/0 6/13	71.4% 0.00% 46.2%	Game Game Game	20/40 3/5 7/15	50.0% 60.0% 46.7%		
					Home	South Laur	പ റ	rdinale						
Name	P	FG	3 Pt	FT	PTS	ORB	DRE		PF	AST	то	BS	ST	MIN
Eric Wright	1	0/0	0/0	0/0	0	0	0) IK	0	0	0	0	0	DNP
Chris Cheek		0/0	0/0	0/0	0	0	0	0	0	0	0	0	o	DNP
Wes Dean		4/6	2/3	0/0	10	1	1	2	3	1	1	1	2	19:11
* Billy Jones		0/4	0/1	0/0	0	1	0	1	0	1	1	0	0	12:47
Ricky Bowling		0/0	0/0	0/0	0	0	o	0	0	0	0	Ö	0	DNP
* Matt Watkins		0/2	0/2	0/0	0	Ö	0	0	1	1	0	Ö	2	10:56
Jordan Wilson		0/0	0/0	0/0	0	Ō	0	0	0	0	0	0	0	DNP
Matt Gilbert		0/2	0/1	0/0	0	0	0	0	0	2	1	0	0	8:45
Jamaal Duncan		0/3	0/2	0/0	0	1	2	3	3	1	1	0	1	14:40
* Jordan Bortner	m	6/10	2/4	7/7	21	0	3	3	4	0	5	0	1	29:41
* Zack Smith		3/7	0/0	1/2	7	0	1	1	1	1	0	0	4	28:11
Jordan Price		0/2	0/1	0/0	0	0	0	0	1	0	0	0	0	3:49
* Matt St. John		4/8	0/0	1/4	9	2	3	5	1	1	1	3	0	32:00
Chris Adams		0/0	0/0	0/0	0	0	0	0	0	0	0	0	0	DNP
Wes Chandler		0/0	O/O	0/0	0	0	0	0	0	O	0	0	0	DNP
Team						2	2	4						
Totals		17/44	4/14	9/13	47	7	12	19	14	8	10	4	10	160
	Total FG 3 PT FG Free Throws	1st	Half Half Half	7/22 0/6 3/3	31.8% 0.00% 100%	2nd Half 2nd Half 2nd Half		10/22 4/8 6/10	45.5% 50.0% 60.0%	Game Game Game	17/44 4/14 9/13	38.6% 28.6% 69.2%		
		\mathbf{H}	Z SI	AUR			HAZ	SLAU	R		HAZ	Z SLAUR		
	Free Throw Pts		7	9 3I	Pt Points		9	12	Pts/Po	ssession	0.88	8 0.89		
	Pts off Turnovers		2		nd Chance		12	2		Bench	5	10		
	Total Rebounds		2		eam Rebou		1	4		Ball Reb	4	4		
	Off Rebound %				ef Reboun	d %	75.0			Rebound %				
	3Pt Efficiency				ef. Stops		31	32	Pts/Sh	οτ	1.00	6 0.94		
	Technical Fouls	HAZ SLA			one									
	Officials				one npbell, Ke	vin Driver								
	Officials	31111	riugiies	, son Can	просп, ке	viii Diivel								

	Qtr 1	Qtr 2	Qtr 3	Qtr 4	OT 1	OT 2	OT 3	OT 4	Total
Hazard Bulldogs	14	10	10	16	0	0	0	0	50
South Laurel Cardinals	4	13	9	21	0	0	0	0	47

Largest Lead SLAUR 6 HAZ 20 (14 pts) **Lead Changes** 0 **Number of Ties** 0 **Comments:** None

DATE: 03/20/2008 TIME: 12 Noon SITE: Rupp Arena-Lexington, KY

FIRST HALF



South Laurel

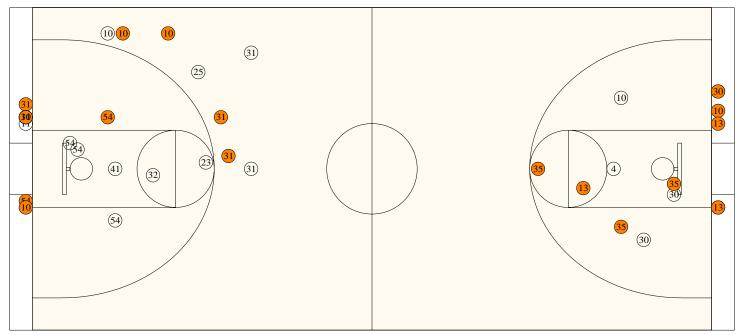
Shooting Pts Pts 2FG 7/16 (43.8%) 14 Pts/Shot 0.74 3FG 0/6 (0.00%) 0 2nd Eff Pts 2 TFG 7/22 (31.8%) Pts off TO's 4 FT 3/3 (100%) 3Pt Eff -29.2

Scoring Distribution: 2FG 82.4% 3FG 0.0% FT 17.6%

Hazard

Shooting Pts Pts 2FG 7/21 (33.3%) 14 Pts/Shot 0.89 3FG 3/5 (60.0%) 9 2nd Eff Pts 10 TFG 10/26 (38.5%) Pts off TO's 8 FT 1/2 (50.0%) 3Pt Eff +37.8Scoring Distribution: 2FG 58.3% 3FG 37.5% FT 4.2%

SECOND HALF



South Laurel

2FG 6/14 (42.9%) 12s Pts/Shot 1.11 3FG 4/8 (50.0%) 12 2nd Eff Pts 0 TFG 10/22 (45.5%) Pts off TO's 11 FT 6/10 (60.0%) 6 3Pt Eff +21.4

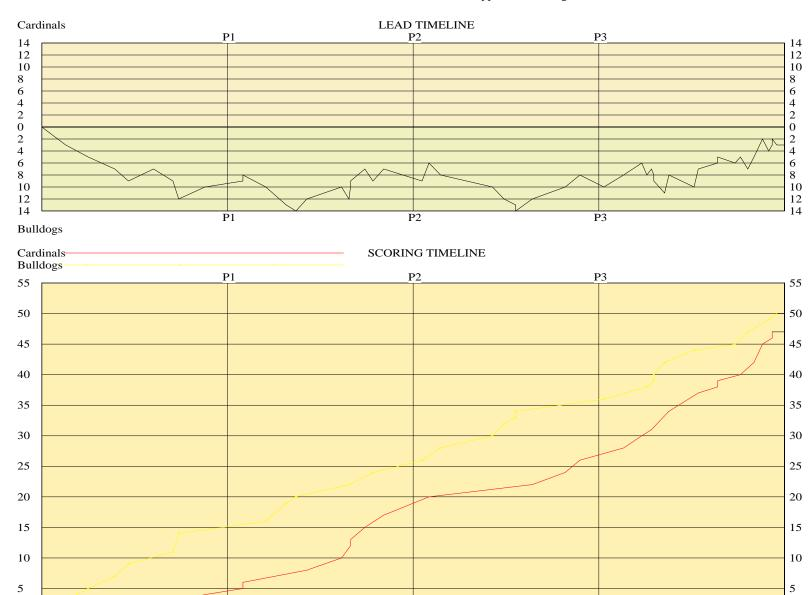
Scoring Distribution: 2FG 40.0% 3FG 40.0% FT 20.0%

Hazard

2FG 10/14 (71.4%) 20s Pts/Shot 1.30 3FG 0/0 (0.00%) 0 2nd Eff Pts 2 TFG 10/14 (71.4%) Pts off TO's 4 FT 6/13 (46.2%) 6 3Pt Eff

Scoring Distribution: 2FG 76.9% 3FG 0.0% FT 23.1%

2008 National City/KHSAA Boys' Sweet 16 - Scoring Timeline Report South Laurel Cardinals vs. Hazard Bulldogs DATE: 03/20/2008 TIME: 12 Noon SITE: Rupp Arena-Lexington, KY



Р3

Largest Lead SLAUR 6 HAZ 20 $\,$ (14 pts) Lead Changes 0 $\,$ Number of Ties 0

0

2008 National City/KHSAA Boys' Sweet 16 - Play by Play Report - Scoring Only (pg 1)

South Laurel Cardinals vs. Hazard Bulldogs
Date: 03/20/2008 Time: 12 Noon Site: Rupp Arena-Lexington, KY Attendance: N

Name	Action	Action	Score	_	ock	Diff		Action	Action			
			0-3	1		-3 (L1)	•	3Pt Made	R Warren Assist			
			0-5	1	6:00		J Kidd	Layup Made	C Martin Assist			
			0-7	1	4:51		J Jones	Putback Made				
7.6 14	EC.M. 1		0-9	1	4:16		R Warren	Putback Made				
Z Smith	FG Made		2-9	1	3:11		D. 1117					
			2-11	1	2:21		R Warren	Layup Made	C Martin Assist			
W Dean	Layup Made	J Duncan Assist	2-14 4-14	1 1	2:06 0:58		J Whitaker	3Pt Made				
		End of Pe	riod Sumi	nary	Card	inals 4	Bulldogs 14					
	Lead: Cardinals 2 Bu Period: Cardinals 2 B	ulldogs 14 (12 pts)					Ü	Lead Changes:	: 1 Ties: 0 es: 0 (this period)			
2000 111	3 for 5 oppo p			Tui	rnovers			4 for 2 op				
	3 for 0 pts				Chanc		5 for 6 pts 6/14 for 42.9 %					
	2/12 for 16.7 %	%		Fiel	d Goal	S						
	0/0 for 0.00 %	o o		Free	Throv	vs		0/0 for 0.0	00 %			
J Bortnem	FT Made		5-14	2	7:20	-9						
J Bortnem	FT Made		6-14	2	7:20	-8						
			6-16	2	6:21	-10	M Campbell	FG Made				
			6-19	2	5:28		J Whitaker	3Pt Made	M Campbell Assist			
			6-20	2	5:03	-14	R Lewis	FT Made				
Z Smith	FG Made		8-20	2	4:35							
Z Smith	Layup Made	M Gilbert Assist	10-20	2	3:05							
			10-22	2	2:46		R Warren	Putback Made				
J Bortnem	Layup Made		12-22	2	2:42							
J Bortnem	FT Made		13-22	2	2:42							
M S John	Layup Made	M Gilbert Assist	15-22	2	2:05		* *	EC.M. 1				
M S John	Putback Made		15-24 17-24	2 2	1:44 1:16		J Jones	FG Made				
WI & John	T dibdek Made	E 1 6D					D 111 24					
Largest	Lead: Cardinals 6 Bu		riod Sumn	nary	Cardi	nals 17	Bulldogs 24	Lead Changes:	: 1 Ties: 0			
	Period: Cardinals 6 B						Lead		es: 0 (this period)			
	3 for 3 oppo p			Tui	rnovers	5		2 for 2 op	- ·			
	3 for 2 pts			2nd	Chanc	es		3 for 4	pts			
	5/10 for 50.0 %	%		Fiel	d Goal	S		4/12 for 3.	3.3 %			
	3/3 for 100 %	Ď		Free	Throv	VS		1/2 for 50	0.0 %			
W.D	OD: 14. 1		17-26	3	7:37		J Jones	FG Made				
W Dean	3Pt Made		20-26	3	7:19		M Carrent - 11	I arms M. J.	I Iomaa A!-t			
			20-28	3	6:49		M Campbell	Layup Made	J Jones Assist			
			20-30	3	4:35		J Jones C Martin	FG Made	J Whitaker Assist			
			20-32 20-33	3	4:05 3:35		J Whitaker	Layup Made FT Made				
			20-33	<i>3</i>	3:35		J Whitaker J Whitaker	FT Made FT Made				
J Bortnem	Layup Made	Z Smith Assist	20-34	3	2:52		J WIIIIAKET	1.1 Made				
M S John	FG Made	W Dean Assist	24-34	3	1:27							
M S John	Layup Made	B Jones Assist	26-34	3	0:49							
INI O JOHN	Layup Made	D Julies Assist	20-34	5	0.43	-0						

End of Period Summary Cardinals 26 Bulldogs 34

2008 National City/KHSAA Boys' Sweet 16 - Play by Play Report - Scoring Only (pg 2)

South Laurel Cardinals vs. Hazard Bulldogs Date: 03/20/2008 Time: 12 Noon Site: Rupp Arena-Lexington, KY Attendance: N

Name Action Action Largest Lead: Cardinals 6 Bulldogs 20 (14 pts) Lead in Period: Cardinals 20 Bulldogs 34 (14 pts) 3 for 2 oppo pts 1 for 0 pts 4/12 for 33.3 % 0/2 for 0.00 %				Turn 2nd C Field	ock novers Chances Goals Throws		Name Action Lead Changes: 1 Ties: 0 Lead Changes: 0 Ties: 0 (this period) 8 for 4 oppo pts 0 for 0 pts 4/5 for 80.0 % 2/4 for 50.0 %					
			26-36	4	7:47	-10	R Warren	Layup Made	C Martin Assist			
J Bortnem	Layup Made		28-36	4	6:56	-8						
J Bortnem	Layup Made		30-36	4	6:09	-6						
			30-38	4	5:56	-8	J Whitaker	FG Made				
M S John	FT Made		31-38	4	5:44	-7						
J Bortnem	Personal Foul		31-39	4	5:38	-8	J Whitaker	FT Made				
			31-40	4	5:38	-9	J Whitaker	FT Made				
			31-42	4	5:10	-11	J Whitaker	Layup Made				
J Bortnem	3Pt Made	M Watkins Assist	34-42	4	4:59	-8						
			34-44	4	3:54	-10	C Martin	Layup Made				
J Bortnem	3Pt Made		37-44	4	3:43	-7						
J Bortnem	FT Made		38-44	4	2:53	-6						
J Bortnem	FT Made		39-44	4	2:53	-5						
W Dean	Personal Foul		39-45	4	2:08	-6	J Whitaker	FT Made				
Z Smith	FT Made		40-45	4	1:54	-5						
			40-47	4	1:35	-7	J Jones	Putback Made				
W Dean	Layup Made		42-47	4	1:19	-5						
W Dean	3Pt Made	M S John Assist	45-47	4	0:57	-2						
			45-49	4	0:41	-4	J Whitaker	Layup Made				

End of Period Summary Cardinals 47 Bulldogs 50

4

4

46-49

47-49

47-50

Largest Lead: Cardinals 6 Bulldogs 20 (14 pts) Lead in Period: Cardinals 31 Bulldogs 42 (11 pts)

FT Made

FT Made

J Bortnem

J Bortnem

1 for 2 oppo pts 0 for 0 pts 6/10 for 60.0 % 6/8 for 75.0 %

Turnovers 2nd Chances Field Goals **Free Throws**

0:32 -3

0:32 -2

0:20 -3

J Jones

R Warren

Lead Changes: 1 Ties: 0 Lead Changes: 0 Ties: 0 (this period) 6 for 7 oppo pts 3 for 2 pts 6/9 for 66.7 %

4/9 for 44.4 %

Personal Foul

FT Made

03/20/2008 12 Noon Final Box Score Rupp Arena Lexington, KY

Hazard	Bulldogs vs South Laur	el Car	dinals				Final B	ox Sco	re					Lex	kingtor	ı, KY		
No.	III DII-I	Tota	Total FG		oint	Free	throw	Rebounds		F	TP			то	BLK	CTI	MIN	
No.	Hazard Bulldogs	FG	FGA	FG	FGA	FT	FTA	Off	Def	Tot	r	IP		A	10	BLK	STL	MIIN
1	Jonathan Combs	0	0	0	0	0	0	0	0	0	0	0		0	0	0	0	DNP
2	Josh Combs	0	1	0	0	0	0	0	0	0	0	0		0	0	0	0	2:40
3	Josh Kidd	1	3	0	0	0	0	0	3	3	0	2		0	2	0	0	15:59
4	Michael Campbell	2	4	0	0	0	5	1	2	3	2	4		1	2	0	1	23:47
10	Cory Martin	3	5	1	2	0	0	1	4	5	1	7		3	2	0	0	25:09
13	Josh Whitaker	5	10	2	3	5	6	0	1	1	3	17		1	6	0	1	32:00
30	Robert Warren	4	8	0	0	1	2	5	6	11	2	9		1	4	3	0	27:33
35	Justin Jones	5	8	0	0	0	0	3	4	7	4	10		1	3	0	0	24:36
55	Allan Fugate	0	0	0	0	0	0	1	0	1	1	0		0	1	0	0	4:25
33	Randy Lewis	0	1	0	0	1	2	0	0	0	1	1		0	0	0	1	3:51
14	Dylan Baker	0	0	0	0	0	0	0	0	0	0	0		0	0	0	0	DNP
21	Clint Clemons	0	0	0	0	0	0	0	0	0	0	0		0	0	0	0	DNP
22	Jamie Noble	0	0	0	0	0	0	0	0	0	0	0		0	0	0	0	DNP
15	John Collett	0	0	0	0	0	0	0	0	0	0	0		0	0	0	0	DNP
12	Todd Whtison	0	0	0	0	0	0	0	0	0	0	0		0	0	0	0	DNP
	Team (Included in Total	ls)						0	1	1					0			
	Totals	20	40	3	5	7	15	11	21	32	14	50		7	20	3	3	160
	Total FC 3Pt FG% FT%:	6: 1st 1st	half 3 half 1	- 5 (60 - 2 (50	0.0%) 0.0%)	2nd 2nd	half 1 half 0 half 6	- 0 (0. - 13 (4	00%) l6.2%)	Gai Gai	me 3 -	- 40 (5 5 (60.0 15 (46	0%)	Dead rebot		1		
No.	South Laurel Cardinals		al FG		oint		throw		ebound		F	TP		A	то	BLK	STL	MIN
	D . W	FG	FGA	FG	FGA	FT	FTA	Off	Def	Tot								DIE
1	Eric Wright	0	0	0	0	0	0	0	0	0	0	0		0	0	0	0	DNP
2	Chris Cheek	0	0	0	0	0	0	0	0	0	0	0		0	0	0	0	DNP
10	Wes Dean	4	6	2	3	0	0	1	1	2	3	10		1	1	1	2	19:11
11	Billy Jones	0	4	0	1	0	0	1	0	1	0	0		1	1	0	0	12:47
12	Ricky Bowling	0	0	0	0	0	0	0	0	0	0	0		0	0	0	0	DNP
54	Matt St. John	4	8	0	0	1	4	2	3	5	1	9		1	1	3	0	32:00
31	Jordan Bortnem	6	10	2	4	7	7	0	3	3	4	21		0	5	0	1	29:41
32	Zack Smith	3	7	0	0	1	2	0	1	1	1	7		1	0	0	4	28:11
25	Jamaal Duncan	0	3	0	2	0	0	1	2	3	3	0		1	1	0	1	14:40
15	Matt Watkins	0	2	0	2	0	0	0	0	0	1	0		1	0	0	2	10:56
23	Matt Gilbert	0	2	0	1	0	0	0	0	0	0	0		2	1	0	0	8:45
41	Jordan Price	0	2	0	1	0	0	0	0	0	1	0		0	0	0	0	3:49
22	Jordan Wilson	0	0	0	0	0	0	0	0	0	0	0		0	0	0	0	DNP
24	Chris Adams	0	0	0	0	0	0	0	0	0	0	0		0	0	0	0	DNP
50	Wes Chandler	0	0	0	0	0	0	0	0	0	0	0		0	0	0	0	DNP
	Team (Included in Total	ls)						2	2	4					0			
l	Totals	17	44	4	14	9	13	7	12	19	14	47		8	10	4	10	160

Total FG%:1st half 7 - 22 (31.8%) 2nd half 10 - 22 (45.5%) Game 17 - 44 (38.6%) Deadball 3Pt FG%: 1st half 0 - 6 (0.00%) 2nd half 4 - 8 (50.0%) Game 4 - 14 (28.6%) rebounds FT%: 1st half 3 - 3 (100%) 2nd half 6 - 10 (60.0%) Game 9 - 13 (69.2%) 4

Attendance: N
Officials: Jim Hughes, Jon Campbell, Kevin Driver

Technical Fouls: None

Score by Period	1st	2nd	3rd	4th	Final	Record	Overall	Conf
Hazard Bulldogs	14	10	10	16	50	Bulldogs		
South Laurel Cardinals	4	13	9	21	47	Cardinals		

C	Bulldogs	s	C	Cardinals Bulldogs					
Points off Turnovers	15	12		Second Effort Points	2	12	Bench Points	10	5
Points in the Paint	24	24		3 Point Points	12	9	Free Throw Points	9	7
3pt Efficiency	-0.3	+27.6		Points/Shot	0.94	1.06	Defensive Stops	32	31
Largest Lead	6	20	(14 pts)	Lead Changes	0		Number of Ties	0	